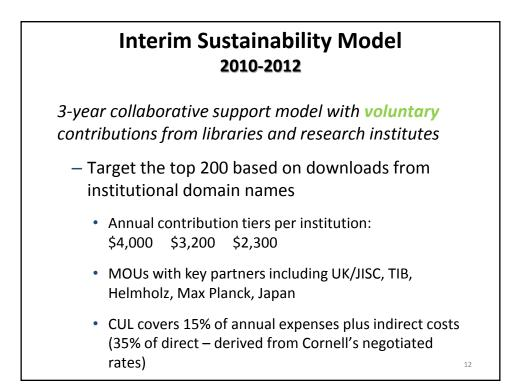


2012 Projected	Budget
----------------	--------

Direct Costs Cost					
Personnel	Staffing				
User support	3.00 FTE + 0.36 FTE student <sup>1</sup>				
Programming and system maintenance	2.20 FTE <sup>2</sup>				
Management	0.5 FTE				
Subtotal for personnel (including benefits)		\$515,895			
Non-personnel					
Servers, server maintenance, storage and backup		\$41,290			
Networking and communications		\$2,000			
Staff computers, office supplies and expenses		\$2,700			
Staff and Advisory Board travel		\$28,000			
TOTAL PROJECTED DIRECT COSTS FOR CY 2012	2	\$589,885			
Indirect and In-kind Costs					
College and department administration, staff support <sup>3</sup>	26% of direct costs	\$153,370			
Facilities <sup>4</sup>	11% of direct costs	\$64,887			
arXiv moderation	130+ moderators, varying time commitments	TBD			
Total projected indirect costs		\$218,257			

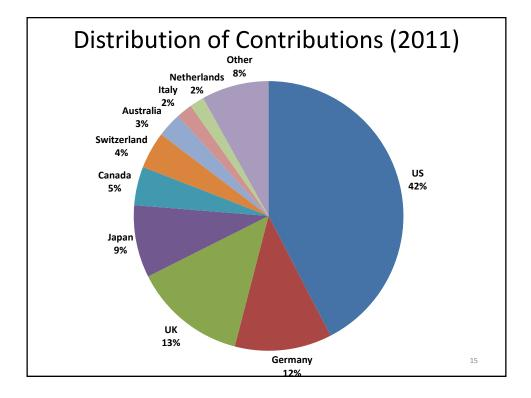
	arXiv Leads	<b>I</b>
Oya Y. Rieger	Associate University Librarian, Digital Scholarship & Preservation Services (Program lead)	
Simeon Warner	Director, Software and Repository Architecture (IT lead)	
David Ruddy	Director, Scholarly Communications Services (User Support lead)	
Fiona Patrick	Special Projects Coordinator (Institutional Contributions lead)	
Paul Gingsparg	Professor, Information Science & Physics arXiv Moderation Oversight (in transition to CUL)	
arXiv Scientific A	Advisory Board & arXiv Sustainability Advisory Group	
Cornell Univ Library	<i>r</i> ersity	
arXiv.org		10

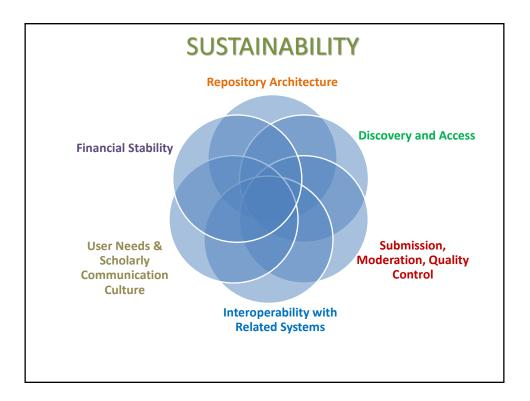
arXiv.org > help	Search or Article-id	( <u>Help</u>   <u>Advanced search</u> ) All papers Go!
Help Table of Contents	Search arXiv Help	
arXiv Support		
Comell University Library is beginning an effort to e development. We are working to establish a collab arXiv — academic institutions, research centers ar are outlined in the 2010-01-21 press release and a • arXiv Support FAQ • arXiv Support FAQ • arXiv Institutional Usage Statistics: 2009, 2 • arXiv Support Updates: July 2010, Decemi • arXiv Business Model White Paper • Additional Information	orative business model that will engage the Id government labs — by asking them for w idditional information is given in: 1010	i institutions that benefit most from oluntary contributions. Our plans
Contacting arXiv Funding Support		
For questions related to institutional contributions of technical or moderation gueries please contact and		

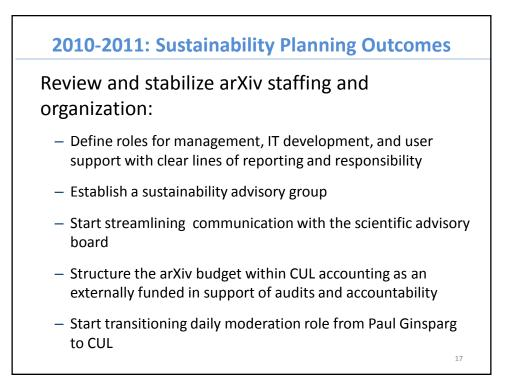


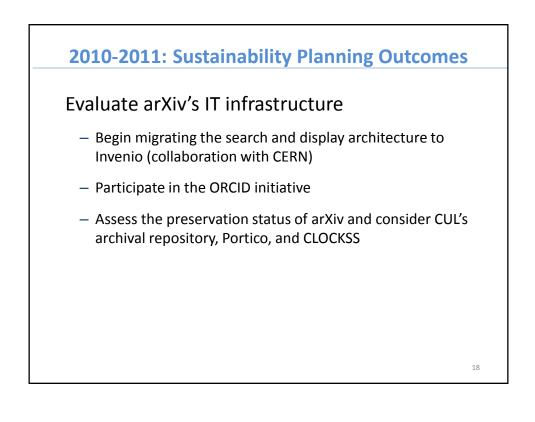
	2040	2044	2042 (5)
	2010	2011	2012 (E)
expenses	\$311,644	\$434,691	\$589 <i>,</i> 885
revenue			
CUL - direct (15%)	\$46,747	\$65,204	\$88,484
CUL - indirect (35-37%)	\$109,075	\$152,142	\$218,257
revenue			
contributions	\$ 335,882	\$ 424,538	?
	. ,		
# of contributors	123	133	?
# countries represented	11	18	?
contingency fund	\$ 70,985	\$ 55.051	
Gener Latta	. ,	d total= \$126,036	

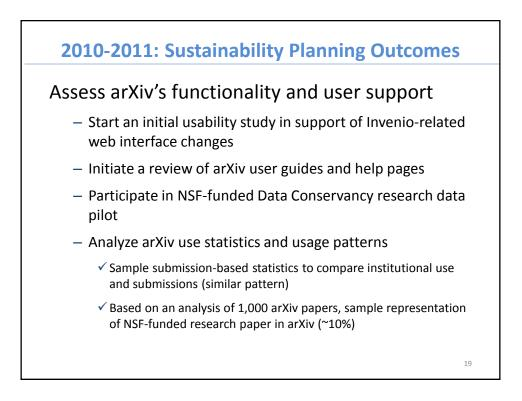
2010	DOWNLOADS	% of overall	Country	Name	2011	50	44624	0.38%	US EDU	University of Maryland	
Rank	287056	2.42%	GERMANY	Max Planck		51	44602	0.38%	JAPAN	Nagoya University Library	
1 2	287056	2.42%	GERMANY	Max Planck CERN		52	44189	0.37%	SPAIN	Universitat de València	
2	177027	1.80%	JAPAN	University of Tokyo		53	43912	0.37%	AUSTRIA	University of Vienna	
4	156091	1.45%	UK	Cambridge		54	43749	0.37%	US EDU	Texas A&M University	
5	125810	1.06%	JAPAN	Kyoto University		55	43550	0.37%	BRAZIL	University of Sao Paulo	
6	125810	1.06%	US EDU	Harvard University		56	43362	0.37%	US GOV	NASA	
7	116877	0.98%	UK	Oxford		57	42581	0.36%	Singapore	National University of Singapore	
8	112319	0.95%	US EDU	MIT Libraries		58	41517	0.35%	RUSSIA	Joint Inst for Nuclear Research	
9	97458	0.82%	US EDU	Princeton University		59	41352	0.35%	JAPAN	RIKEN	
10	95874	0.81%	US EDU	California Institute of Technology		60	40879	0.34%	GERMANY	University of Frankfurt École polytechnique fédérale de	
11	94226	0.79%	US EDU	UC Berkeley		61	40811	0.34%	SWITZERLAND	Lausanne	
12	91451	0.77%	FRANCE	CNRS-IN2P3 (France)		62	40801	0.34%	FRANCE	Ecole Normale Superieure	
13	82627	0.70%	SWITZERLAND	ETH Zurich		63	39988	0.34%	CANADA	McGill University	
14	77444	0.65%	GERMANY	DESY		64	39556	0.34%	US EDU	Penn State University	
				INAF - National Institute for		65	39556	0.33%		Universite De Geneve	
15	73875	0.62%	ITALY	Astrophysics							
16	71863	0.61%	GERMANY	University of Bonn		66	39114	0.33%	US EDU	SLAC	
17	70996	0.60%	US EDU	UC Santa Barbara		67	38370	0.32%	GERMANY	University of Mainz	
						68	37440	0.32%	US EDU	Rutgers University	
18	70635	0.59%	ик	Imperial College London, Durham		69	37260	0.31%	US EDU	University of Minnesota	
19	70025	0.59%	US EDU	Stanford University		70	37145	0.31%	TAIWAN	National Taiwan University	
				CEA (Commissariat à l'Énergie		71	36903	0.31%	NETHERLANDS	University Van Amsterdam	
20	68693	0.58%	FRANCE	Atomique)		72	36488	0.31%	GERMANY	University of Karlsruhe	
21	68515	0.58%	US EDU	University of Michigan		73	36399	0.31%	US EDU	UC LA	
22	64962	0.55%	UK	Durham		74	35878	0.30%	FRANCE	Université Paris-Sud 11)	
23	64773	0.55%	US EDU	Columbia University		75	35868	0.30%	FINLAND	Helsinki	
24	62759	0.53%	GERMANY	University of Heldelberg		76	35653	0.30%	US EDU	UC Irvine	
25	58811	0.50%	US GOV	Fermilab		77	34232	0.29%	US MILITARY	United States Navy	
26	57574	0.48%	US EDU	University of Texas at Austin		78	33825	0.28%	ISRAEL	Tel Aviv University	
27	57142	0.48%	ITALY	SISSA		76	33823	0.28%	ISRAEL	Universidad Autonoma de	
28	55807	0.47%	US EDU	CORNELL University		79	33584	0.28%	SPAIN	Madrid	
29	55638	0.47%	US EDU	Ohio State University							
	54694		CANADA	Perimeter Institute for		80	33549	0.28%	GERMANY	University of Regensburg	
30	54694	0.46%		Theoretical Physics		81	33044	0.28%	US EDU	UC San Diego	
31	53751	0.45%	JAPAN	KEK		82	33012	0.28%	US EDU	New York University	
32	53040	0.45%	US EDU	Stony Brook		83	32808	0.28%	GERMANY	University of Wuerzburg	
33	51052	0.43%	JAPAN	Tohoku University		84	32534	0.27%	GERMANY	University of Aachen	
34	50499	0.43%	ITALY	ICTP - International Centre for		85	31777	0.27%	UK	University of Edinburgh	
54				Theoretical Physics		86	31721	0.27%	US GOV	LANL (Los Alamos)	
35	50219	0.42%	US EDU	University of Chicago		87	31657	0.27%	CANADA	University of British Columbia	
36	49814	0.42%	CHINA	Tsinghua University						Istituto Nazionale di Fisica	
37	49664	0.42%	CHINA	IHEP, National Science Library, CAS		88 89	31418 31156	0.26%	ITALY US EDU	Nucleare Sezione di Padova University of Arizona	
38	48727	0.41%	US EDU	Yale University							
39	48572	0.41%	FRANCE	UPMC		90	30713	0.26%	GERMANY	University of Hamburg	
40	48079	0.40%	US GOV	Brookhaven National Lab		91	30625	0.26%	US EDU	Purdue University	
41	48013	0.40%	US EDU	University of Colorado Boulder		92	30553	0.26%	UK	University College London	
42	47346	0.40%	US EDU	University of Wisconsin - Madison		93 94	30442 30332	0.26%	ISRAEL NETHERLANDS	Hebrew University of Jerusalem Universiteit Utrecht	
43	46898	0.40%	GERMANY	University of Bielefeld						CSIC, Spanish National Research	
44	45796	0.39%	CANADA	University of Waterloo		95	30298	0.26%	SPAIN	Council	
45	45245	0.38%	CANADA	University of Toronto		96	30007	0.25%	GERMANY	Humboldt University of Berlin	
46	45234	0.38%	JAPAN	Osaka University		97	29390	0.25%	US EDU	University of Pennsylvania	
47	45112	0.38%	ISRAEL	Weizmann Institute of Science		98	29385	0.25%	SPAIN	Universitat de Barcelona	
48	44771	0.38%	US EDU	University of Washington							
		2.2070		University of Illinois at Urbana-		99	29336	0.25%	UK	University of Nottingham	
49	44730	0.38%	US EDU								

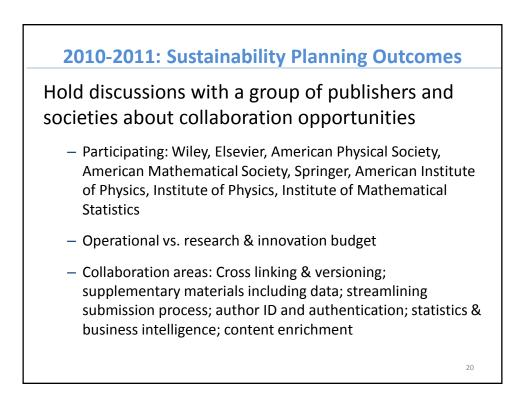


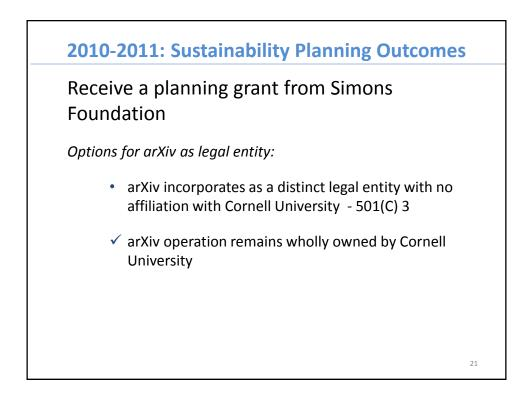














Tier 2	
<ul> <li>Argonne National Laboratory</li> <li>Australian National University</li> <li>Bibliotheque de L'Observatoire de Paris</li> <li>Boston University</li> <li>Carnegie Mellon University Libraries</li> <li>Chalmers University of Technology</li> <li>CSIC (Spanish National Research Council)</li> <li>Duke University</li> <li>HGF - Helmholtz Association (German Research Centers)</li> <li>Hiroshima University</li> <li>Indiana University</li> <li>Institute for Advanced Study</li> <li>JISC Collections (UK Colleges and Universities)</li> <li>Johns Hopkins University</li> <li>Leiden University - Leiden Institute of Physics</li> </ul>	<ul> <li>Michigan State University</li> <li>National Astronomical Observatory of Japan</li> <li>Northwestern University</li> <li>TIB - German National Library of Science and Technology (German Universities)</li> <li>Tokyo Institute of Technology</li> <li>University Library of Bern</li> <li>University of Alberta Libraries</li> <li>University of Florida</li> <li>University of Melbourne</li> <li>University of Queensland</li> <li>University of Tsukuba</li> <li>University of Utah</li> <li>University of Zurich</li> <li>Waseda University</li> </ul>

Boston College	
<ul> <li>DEFF Program Committee (Denmark Universities)</li> </ul>	
George Washington University	
HGF - Helmholtz Association (German Research	
Centers)	
Kansas State University	
Macquarie University	
Oregon State University	
<ul> <li>Technion - Israel Institute of Technology</li> </ul>	
Temple University Libraries	
TIB - German National Library of Science and	
Technology (German Universities)	
UC - Merced	
• UC - Riverside	
UC - Santa Cruz	
University of Iowa	
University of Massachusetts Libraries	
University of Pittsburgh	
University of Rochester	
Villanova University	
Washington State University	
Washington University in St. Louis	
	25