

ELL		
Peer Ranking	Recruiter Ranking	
1. Massachusetts Institute of Technology	1. Massachusetts Institute of Technology	
2. Stanford University (CA)	2. Stanford University (CA)	
7. California Institute of Technology	7. California Institute of Technology	
3. University of California-Berkeley	3. University of California-Berkeley	
	4. University of Illinois-Urbana-Champaign	
4. University of Illinois-Urbana-Champaign	5. Georgia Institute of Technology	
5. Georgia Institute of Technology	18. Princeton University (NJ)	
6. University of Michigan-Ann Arbor	6. University of Michigan-Ann Arbor	
11. Carnegie Mellon University (PA)	11. Carnegie Mellon University (PA)	
11. Cornell University (NY) – three-way tie for 8th	11. Cornell University (NY) – four-way tie for 8th	
9. University of Texas-Austin	9. Purdue University-West Lafayette (IN)	
	9. University of Texas-Austin	



Research \$s Per Faculty Ranking

- 8. University of Southern California
- 11. University of California-San Diego
- 14. Texas A&M University-College Station
- 44. University of Rochester (NY) 17. Harvard University (MA)
- 17. Harvard University (MA)
- 2. Stanford University (CA) 11. Cornell University (NY) – 7th
- 9. Purdue University–West Lafayette (IN)
- 44. Dartmouth College (Thayer) (NH)
- ++: Burtinoutil concege (Hulyer) (Hil)
- 1. Massachusetts Institute of Technology

14. Texas A&M University-College Station 9. Purdue University-West Lafayette (IN) 6. University of Michigan-Ann Arbor 11. University of California-San Diego

Total Expenditure Rankings

1. Massachusetts Institute of Technology

5. Georgia Institute of Technology 4. University of Illinois–Urbana-Champaign

- 8. University of Southern California 3. University of California–Berkeley
- 16. University of Maryland–College Park
- 10. Oniversity of Maryland-Cone

2. Stanford University (CA)

- 15. University of Wisconsin-Madison
- 11. Carnegie Mellon University (PA)


9. University of Texas-Austin

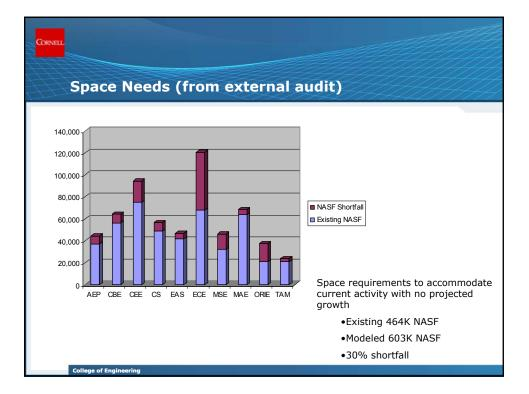
- 21. Penn State University-University Park
- 11. Cornell University (NY) 16th

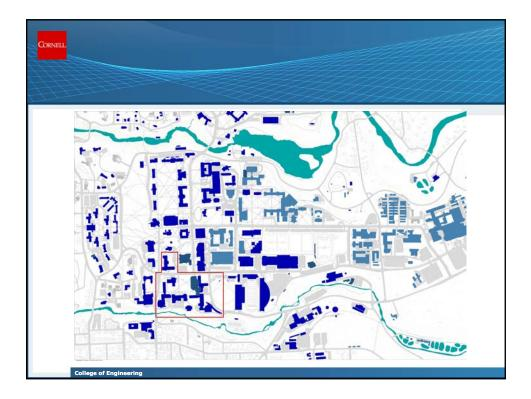
Areas needing improvement: PhDs granted, PhDs per faculty, Acceptance rate for grad students, NAE members College of Engineering





















Upson Hall - CS, MAE Built: 1958 Sq. Ft: 156,859 Net: 101,401 Partial Central HVAC 4th & 5th floor added '87 Automotive lab added '95



e of Engine

Grumman Hall - MAE Built: 1958 Sq. Ft: 16,289 Net: 12,831 No Central HVAC



Hollister Hall - CEE, Admissions Built: 1959 Sq. Ft: 155,288 Net: 71,735 No Central HVAC McManus Lounge '99 DeFrees Lab '84



Ward Laboratory - Formerly NE Built: 1963 Sq. Ft: 26,030 Reallocation in process

Net: 22,994



