

Ŧ	Student to Faculty Ratio							
		Undergrad Enrollment	Graduate Enrollment	Faculty Headcount	Undergrad to Faculty Ratio	Total Student to Faculty Ratio		
	Engineering	2809	1084	213	13.2	18.3		
	Arts &	4417	1159	516	8.6	10.8		

973

385

3061

10.5

8.0

### **Impact of Student to Faculty Ratio and Class** Size on Cornell's Overall Ranking – US News Sept 2002

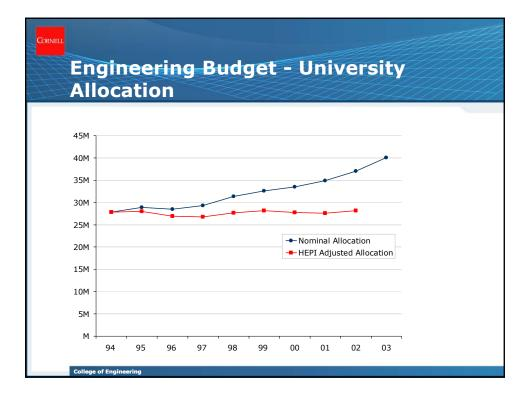
	Cornell Rank	Rank w/o Engineering	Percent of Rating Score
Overall	14		
Classes Under 20	38	20	6%
Classes Over 50	46	15	2%
Student/Faculty	36	30	1%

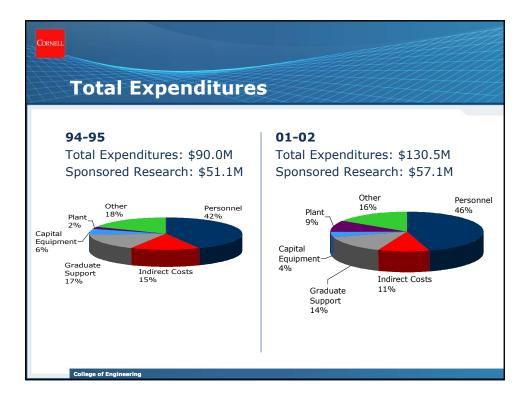
College of Engineering

Sciences

CALS

College of Engineerin





#### CORNELL

### Facilities



Olin Hall - CBE, Student Svcs Built: 1941 Sq. Ft: 129,664 Net: 74,165 Partial Central HVAC East Wing Renovated `89



Kimball Hall - TAM Built: 1953 Sq. Ft: 30,143 Net: 18,646 No HVAC 1st Floor Labs Renovated '93



**Hi Voltage Lab** - Storage Built: 1953 Sq. Ft: 16,622 Net: 14,709



# Phillips Hall

- ECE Built: 1954 Sq. Ft: 88,540 Net: 56,735 Partial Renovation with Duffield



Thurston Hall -CEE, MSE, TAM Built: 1953 Sq. Ft: 53,010 Net: 35,724 Partial Central HVAC Labs on 3<sup>rd</sup> & 4<sup>th</sup> floor renovated '95



Knight Lab - CNF Built: 1954 Sq. Ft: 16,469 To be demolished `04



## Facilities



**Snee Hall** - EAS Built: 1984 Sq. Ft: 74,599 Net: 40,061

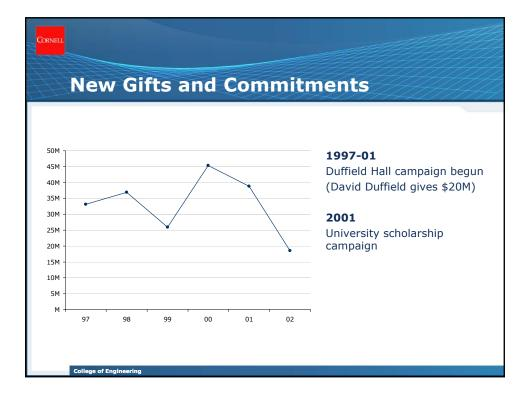


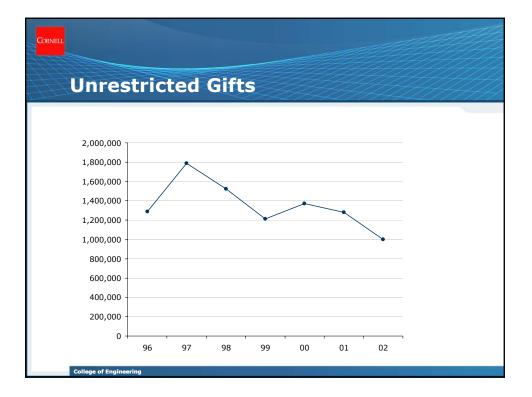
Rhodes Hall - CIT, CS, ECE, MAE, ORIE, TC Built: 1990 Sq. Ft: 214,505 Net: 189,318

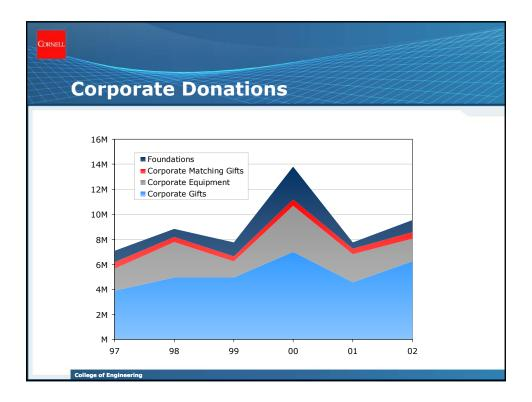


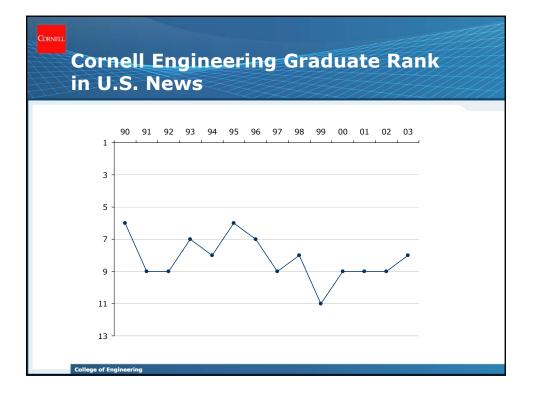
e of Engin

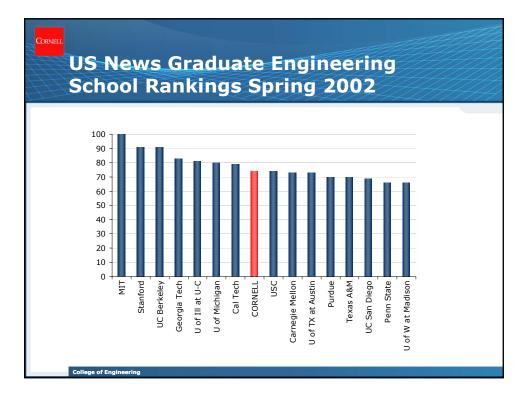
Duffield Hall - CNF, NBTC and others Anticipated in 2004 Sq. Ft: 150,930 Net: about 106,000











### Women and Minority Undergraduates

